

JULY MONTHLY FINANCIAL UPDATE

Presentation to the Board of Education

Angie Banks, Chief Financial Officer

August 11, 2020



FINANCIAL OBJECTIVES



- Maintain Full Accreditation
- Align resources to support the District's Transformation Plan 3.0 Five Pillars
 - 1. Excellent Schools
 - 2. Fairness and Equity
 - 3. Culturally Responsive Learning Environments
 - 4. Reading and Succeeding
 - 5. Community Partnerships
- Build financial stability with a minimum 10% fund balance target per board policy
- Reinforce a culture of high expectations and accountability





- COVID-19 Update
- FY2019-20 Preliminary Unaudited Results
- FY2020-21 July YTD Preliminary Results
- Financial Outlook
- Questions

COVID-19 UPDATE



FY2020-21 State Budget Restrictions

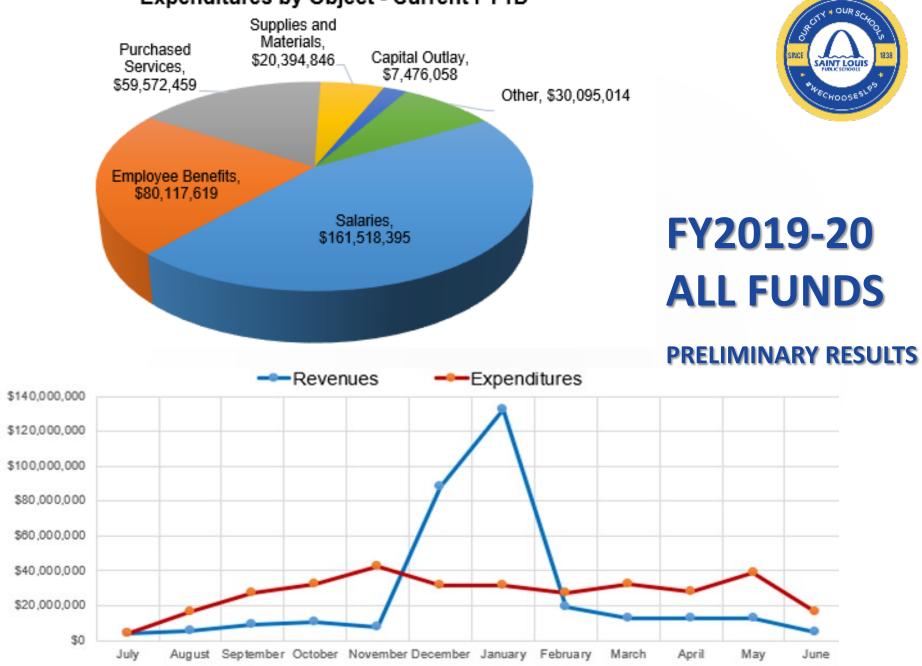
- Foundation Formula \$123,358,675*
 (-\$4.1M estimated annual impact)
- Federal CARES Funds
 - SLPS \$10.7M
 - Non-Public \$3.7M

State Coronavirus Relief Funds – \$55M

* June 1 restriction, FY2019-20 impact = -\$5.5M

	General Operating	Debt Service	Food Service	Federal	Trust	Total
REVENUES						
Local Sources	\$263,880,745	\$28,197,896	\$278,245	\$0	\$956,322	\$293,313,208
County Sources	\$3,838,247	\$529,884	\$0	\$0	\$0	\$4,368,131
State Sources	\$19,846,909	\$0	\$107,093	\$1,216,481	\$14,633	\$21,185,116
Federal Sources	\$1,988,733	\$0	\$13,595,467	\$15,896,337	\$0	\$31,480,537
Non-Current Revenue	\$114,601	\$0	\$0	\$0	\$0	\$114,601
Received from Other LEA's	\$199,032	\$0	\$0	\$0	\$0	\$199,032
TOTAL REVENUE	\$289,868,267	\$28,727,780	\$13,980,805	\$17,112,818	\$970,955	\$350,660,625
Í						
EXPENDITURES	I				,	1 /
Salaries	\$143,167,031	\$0	\$236,392	\$16,778,051	\$1,336,921	\$161,518,395
Employee Benefits	\$71,278,064	\$0	\$67,997	\$8,205,855	\$565,703	\$80,117,619
Purchased Services	\$37,844,369	\$0	\$14,151,620	\$6,989,411	\$587,059	\$59,572,459
Supplies and Materials	\$16,060,054	\$0	\$460,528	\$3,635,440	\$238,824	\$20,394,846
Capital Outlay	\$6,363,447	\$0	\$1,694	\$1,098,593	\$12,324	\$7,476,058
Other	\$0	\$30,095,014	\$0	\$0	\$0	\$30,095,014
SUB-TOTAL EXPENDITURES	\$274,712,965	\$30,095,014	\$14,918,231	\$36,707,350	\$2,740,831	\$359,174,391
Estimated Transfers	\$0	\$0	\$0	\$0	\$0	\$0
TOTAL EXPENDITURES	\$274,712,965	\$30,095,014	\$14,918,231	\$36,707,350	\$2,740,831	\$359,174,391
NET FUND CHANGE	\$15,155,302	(\$1,367,234)	(\$937,426)	(\$19,594,532)	(\$1,769,876)	(\$8,513,766)
	I				1	
FUND BALANCE	COE 111 101	50 005 200	2 500 246	CO7 704	CC 005 261	A 4 15 070 000
Beginning of Period End of Period	\$85,111,421	50,925,388	3,582,316	\$87,794	\$6,265,361	\$145,972,280
End of Period	\$100,266,723	\$49,558,154	\$2,644,890	(\$19,506,738)	\$4,495,485	\$137,458,514

FY2019-20 ALL FUNDS PRELIMINARY UNAUDITED RESULTS



Expenditures by Object - Current FYTD

FY2020-21 Adopted Budget



Revenue Funds	GOB	Federal	Food Service	Debt Service	Trust	Grand Total
Local	\$ 265,229,433		\$ 369,154	\$ 27,552,624	\$3,186,593	\$ 296,337,805
County	\$ 3,292,986			\$ 424,349		\$ 3,717,335
State	\$ 14,794,091	\$ 7,613,813	\$ 105,769			\$ 22,513,673
Federal	\$ 3,018,931	\$ 48,213,446	\$ 17,632,354		\$ 90,000	\$ 68,954,731
Revenue Totals	\$ 286,335,441	\$ 55,827,260	\$ 18,107,277	\$ 27,976,973	\$ 3,276,593	\$ 391,523,544

Expenditure Funds	GOB	Federal	Food Service D	Debt Service Trust	Grand Total
Salaries	\$ 143,672,340	\$ 17,048,681	\$ 134,311	\$ 2,988,825	\$ 163,844,157
Benefits	\$ 71,205,825	\$ 8,464,848	\$ 63,884	\$ 1,657,989	\$ 81,392,547
Purchased Services	\$ 27,014,680	\$ 7,948,899	\$ 17,231,058	\$ 1,099,401	\$ 53,294,037
Transportation	\$ 24,746,441	\$ 2,989,089	\$ 5,000	\$ 98,634	\$ 27,839,164
Materials and Supplies	\$ 16,102,553	\$ 18,332,730	\$ 671,200	\$ 778,028	\$ 35,884,511
Capital Outlay	\$ 3,543,602	\$ 978,212	\$ 1,823	\$ 134,612	\$ 4,658,249
Debt		\$ 64,801	,	\$30,698,248 \$ 19,104	\$ 30,782,153
Expenditure Totals	\$ 286,285,441	\$ 55,827,260	\$ 18,107,277	\$ 30,698,248 \$ 6,776,593	\$ 397,694,818

7

FY2020-21 YTD - JULY PRELIMINARY RESULTS



Historically lowest month for revenues and expenditures

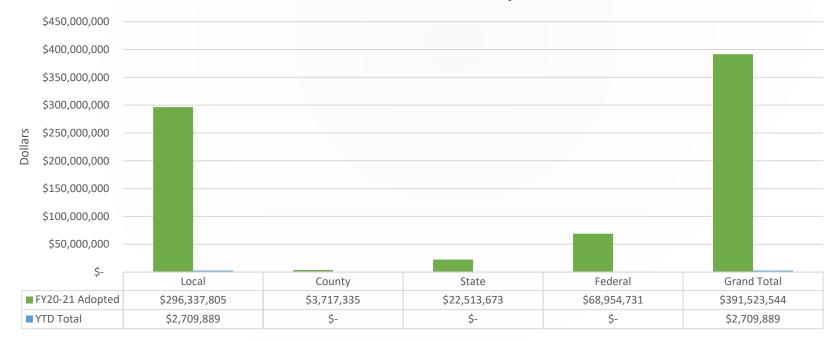
- Activity limited to 12 month staff
- 11.5 month staff have returned but 1st payroll is in August
- Federal revenue is based on reimbursements so the earliest revenue can come in is August
- Contracted services are limited due to beginning of fiscal year

FY2020-21 July 2020 Revenues (All Funds)



Revenue Source	FY20-21 Adopted	July	August	September	YTD Total	% Received
Local	296,337,805	2,709,889			\$2,709,889	0.91%
County	3,717,335					0.00%
State	22,513,673					0.00%
Federal	68,954,731					0.00%
Grand Total	\$ 391,523,544	\$2,709,889			\$ 2,709,889	0.69%

Year to Date Revenue Received by Source



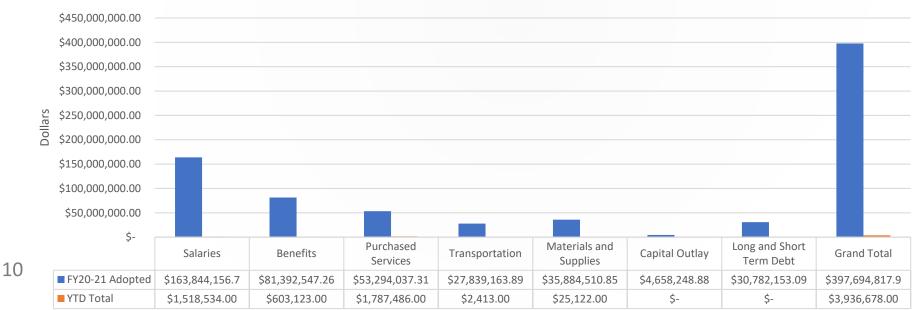
9

FY2020-21 July 2020 Expenditures (All Funds)



Expenditure Object	FY20-21 Adopted	July '20	August	September	YTD Total	% Spent
Salaries	163,844,157	1,518,534			1,518,534	0.93%
Benefits	81,392,547	603,123			603,123	0.74%
Purchased Services	53,294,037	1,787,486			1,787,486	3.35%
Transportation	27,839,164	2,413			2,413	0.01%
Materials and Supplies	35,884,511	25,122			25,122	0.07%
Capital Outlay	4,658,249					0.00%
Debt	30,782,153					0.00%
Grand Total	\$ 397,694,818	\$ 3,936,678			\$3,936,678	0.99%

Year to Date Expenditures by Object



FY2020-21 FINANCIAL OUTLOOK



General Operating Budget

- More Proposed legislation? Charter School Funding, Property Taxes
- Many Unknowns State budget cuts, tax revenue
 - Transportation
 - Utilities
 - Technology
 - Service Contracts

Structural and Academic Inefficiencies



QUESTIONS?